Kaduna State Covid-19 Outbreak Situation Report day 152, 27th August 2020

Highlights

- Epidemiology unit of Kaduna State Ministry of Health received a report of suspected cases of covid-19 in the state on 27/03/2020
- Rapid response team was immediately deployed to respond to the situation
- The index case laboratory confirmation was on 28/03/2020
- He had a history of contact with a confirmed case
- Results released today shows that 13 were positive
- Total of 2098 have been confirmed of Covid-19 in Kaduna State
- Seventeen (17) people were discharged bringing total discharge to 1879
- One hundred and ninety cases 190 (9.1%) are active receiving treatment at various Centers in the state (IDCC, Hamdala Motel, ABUTH Zaria, Zaria Hotel, Kafanchan and home management)
- Total of 29 deaths (CFR 1.4%) have been recorded for Covid-19 in the state
- Total of 135 samples were collected (131 from Kaduna and 5 from Zaria), 4 were follow up

Epi Summary for Covd-19

| S/ No. | Description | New (Daily) | Total for epi-week 35(Monday- Sunday) | Cumulativ e (till date) |
|-----------|---|----------------|--|-------------------------------|
| | Cases | 5 | | |
| 1 | Suspected cases | 131 | 761 | 13222 |
| 2 | Lab-confirmed positive cases | 13 | 61 | 2098 |
| 3 | Lab-confirmed positive cases in Health care Worker(s) | 0 | 14 | 299 |
| 4 | Probable cases | 0 | 0 | 2 |
| 5 | Signal under investigation | 0 | 33 | 601 |
| 6 | Persons of interest under monitoring | 0 | 0 | 0 |
| 7 | Number of confirmed cases on admission | 13 | 87 | 208 |
| 8 | Number of confirmed cases discharged | 17 | 122 | 1879 |
| 9 | Number of deaths in confirmed cases | 0 | 1 | 29 |
| 10 | Number of deaths in Health care workers | 0 | 0 | 1 |
| 11 | Number of deaths in suspected cases | 0 | 0 | 0 |

| | Contac | ts | | |
|-----|--|-------------|-------|---|
| 12 | Contacts listed | 44 | 159 | 5639 |
| 13 | Contacts seen today | 44 | 159 | 2257 |
| 14 | Contacts currently under follow up | 294 | 294 | 294 |
| 15 | Contacts symptomatic | 0 | 0 | 20 |
| 16 | Contacts confirmed positive | 0 | 0 | 510 |
| 17 | Contacts who completed 14 days follow | 78 | 154 | 5345 |
| 18 | Contacts lost to follow Up | 0 | 0 | 0 |
| | Laboratory(Initia | al Samples) | | |
| 20 | Number of Initial samples collected (Initial only) | Daily | Week | Cumulativ e since outbreak Started |
| | | 131 | 761 | 15310 |
| 21 | Number of pending laboratory samples(initial only) | 294 | 294 | 294 |
| 22 | Number of Negative Samples | 89 | 809 | 15016 |
| | Laboratory (Fol | low Up Sam | ples) | |
| 23 | Number of specimens collected | 4 | 14 | 1139 |
| 24 | Number of specimens tested negative | 1 | 4 | 1108 |
| 25 | Number of pending laboratory samples | 4 | 13 | 31 |
| | Case manag | ement | | |
| 26 | Number of Treatment Centre in the State | 5 | | |
| 27 | Total Bed Capacity in the State | 236 | _ | |
| 28 | Total Number of ICU Beds in the state | 2 | | |
| 29 | Total Number of Oxygen Plant in the State | 0 | _ | |
| 29b | Total number of Oxygen concentrators | 13 | | |
| 30 | Number of cases on Admission in the State | 13 | 87 | 190 |
| 31 | Number of cases managed at home | 1 | 26 | |
| 32 | Number of cases discharged | 17 | 47 | |
| 33 | Number of Asymptomatic | 12 | 168 | |
| 34 | Number of Symptomatic | 1 | 22 | |

| 34a | Mild (M) | 0 | 0 | |
|-----|---|---|---|--|
| 34b | Moderate (MD) | 0 | 0 | |
| 34c | Severe (S) | 0 | 0 | |
| 34d | Critical (C) | 1 | 0 | |
| 35 | Number of cases with co-morbidities e.g. hypertension, diabetes, asthma, immunosuppressed (cancer, HIV), sickle cell etc. | 2 | 2 | |

Descriptive statistic

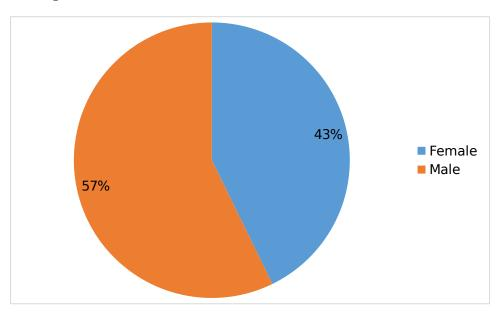


Fig.1 Sex distribution of Covid-19 cases in Kaduna State August 27th,2020

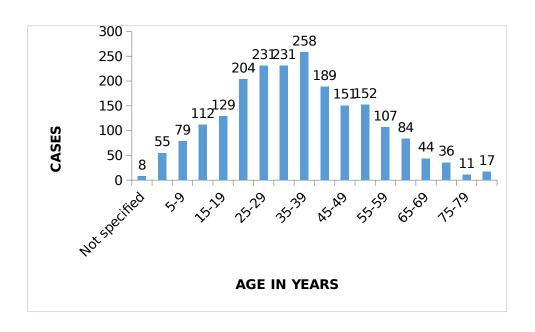


Figure 2. Age distribution of cases of Covid-19 in Kaduna State August 27th , 2020

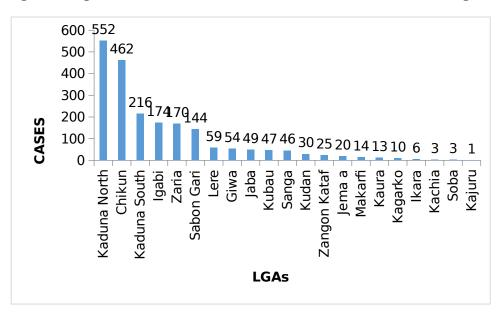


Fig 3. Distribution of cases of Covid-19 by LGA in Kaduna State August 27th, 2020

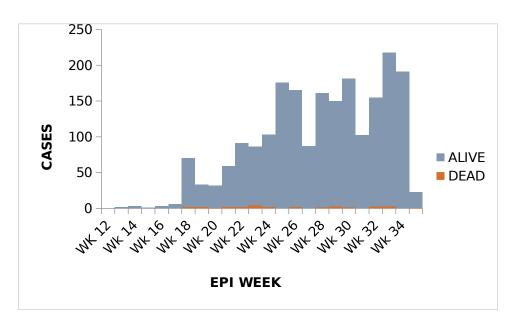


Figure 4. Epidemic curve of Covid-19 outbreak in Kaduna State August 27th, 2020

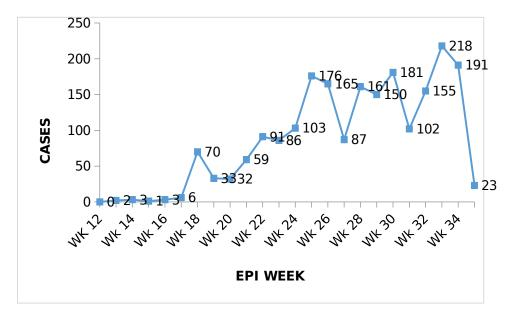


Figure 5. Trend of Covid-19 outbreak in Kaduna State August 27th , 2020

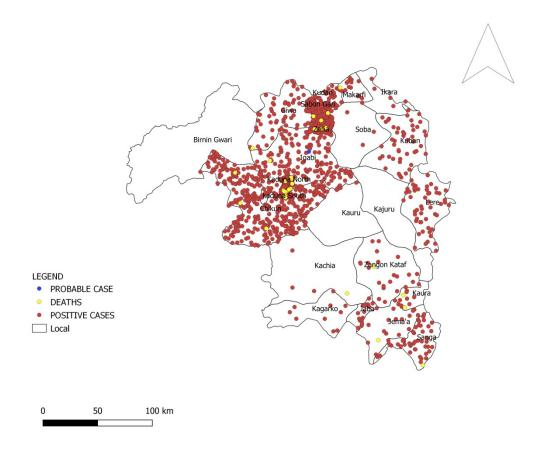


Figure 6. Map of Kaduna State showing distribution of cases across the LGAs, August 27^{th} , 2020

Pillar response summary

Coordination

- Nine pillars have been set up by Emergency Preparedness and Response team with each pillars having a coordinator
 - Epidemiology and surveillance
 - Laboratory services
 - Point of Entry (POE)
 - Infection Prevention and Control
 - Case management
 - Risk communication
 - Logistics and supplies
 - Coordination
 - Research

Isolation Centres

- 1. IDCC Kaduna (16 beds)
- 2. ABUTH Shika (20 beds)
- 3. Hamdala Motel Kaduna (95 beds)

- 4. Zaria Hotel (50)
- 5. Kafanchan (30)

Quarantine centre

1. NYSC Camp along Kaduna-Abuja road

Surveillance

• Contact tracing, active case search and rumour investigation on-going

Laboratory

• Total of 135 samples were collected (131 from Kaduna and 5 from Zaria), 4 were follow up

Case management

- New cases = 13
- Total number of cases = 2098
- New discharges = 17
- Cumulative discharged= 1879
- Death =1
- Cumulative = 29
- The remaining 190 active cases are stable

IPC

• Facilities are being monitored to ensure compliance to IPC rules

Planned activities for next day

- Rumour investigation ongoing
- Active Case search for Covid-19 on-going
- Contact tracing ongoing